Lower-quartile housing cost, Bridport Area, and private rents, West Dorset Compiled 1 Feb 2019, G.Crawford

PRICES

 ONS HPSSA Dataset 39. Lower quartile price paid by ward, published June 2018

 Source:
 https://www.ons.gov.uk/peoplepopulationandcommunity/housing/c

Bridport NP Area is covered by Bridport N and S wards, except for Symondsbury parish whose electoral It is assumed that transaction numbers are roughly equal for both wards so that an arithmetic average i

	Flat	Terrace	Semi	Detached	
Bridport North	£140,000	£173,000	£200,000	£282,500	
Bridport South	£112,000	£190,000	£230,000	£319,000	
Average	£126,000	£181,500	£215,000	£300,750	
Household income needed for					
80% mortgage	£29,000	£41,000	£49,000	£69,000	

The ward of "Chideock+Symondsbury" excludes Chideock town and its median price data is therefore p However without knowing how many properties make up the survey for each, the numbers can't be cor *Chideock+Symondsbury* - £260,000 £322,500 £368,000

RENTS

Valuation Office Agency private rental market statistics, West DorsetSource:https://www.gov.uk/government/statistics/private-rental-market-suTables 2.1-2.6

	Room	Studio	1 bed	2 bed	3 bed	4+ bed
West Dorset	£325	£463	£538	£650	£775	£1,000
Household income needed for						
rent to be 1/4 of it	£16,000	£22,000	£26,000	£31,000	£37,000	£48,000

latasets/lowerquartilepricepaidbywardhpssadataset39

ward is combined with Chideock. s valid.

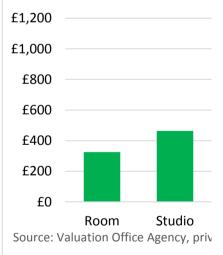
robably reprentative of Symondsbury parish. mbined.

mmary-statistics-october-2017-to-september-2018--2

Lower-quartile £350,000 £300,000 £250,000 £200,000 £150,000 £50,000 £0 Flat

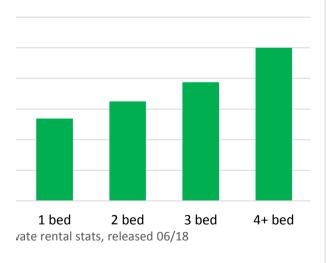
Source: ONS HPSSA Dataset 39, publis

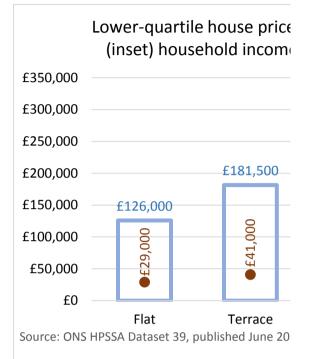
Lower-Quartile pr



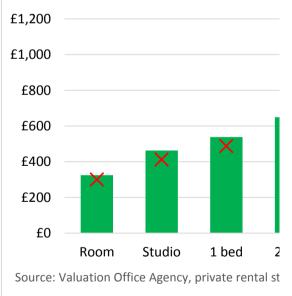


'ivate rents p.c.m., West Dorset





Lower-Quartile private rent and (in red) income nee





ts p.c.m., West Dorset ded to afford them

